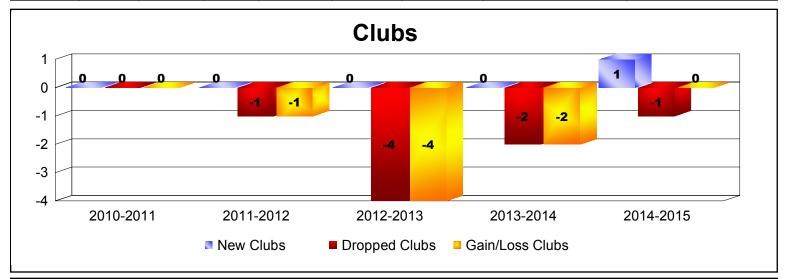
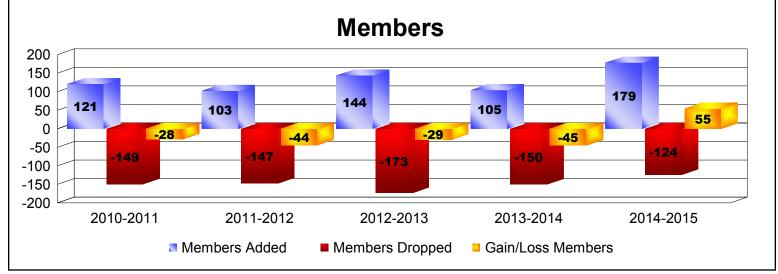
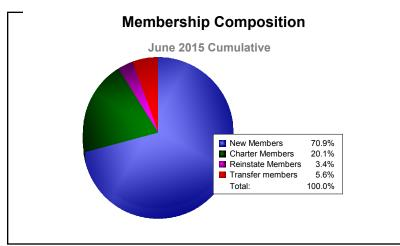
District 39 W IDAHO

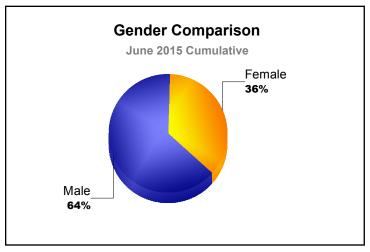
As of June 2015 Cumulative

Year	New Clubs	Dropped Clubs	Gain/ Loss Clubs	New Members	Charter Members	Reinstate Members	Transfer Members	Total Member Added	Total Members Dropped	Gain/ Loss Members
2010-2011	0	0	0	107	0	5	9	121	-149	-28
2011-2012	0	-1	-1	95	0	3	5	103	-147	-44
2012-2013	0	-4	-4	108	0	15	21	144	-173	-29
2013-2014	0	-2	-2	88	12	0	5	105	-150	-45
2014-2015	1	-1	0	127	36	6	10	179	-124	55
Average	0	-2	-1	105	10	6	10	130	-149	-18









MBR0065 Page 1 of 2 7/23/2015 9:12:21AM

Year	New Clubs	Dropped Clubs	Gain/ Loss Clubs	New Members	Charter Members	Reinstate Members	Transfer Members	Total Member Added	Total Members Dropped	Gain/ Loss Members
2010-2011	0	0	0	8	0	0	0	8	-11	-3
2011-2012	0	0	0	4	0	1	0	5	-6	-1
2012-2013	0	0	0	5	0	0	1	6	-8	-2
2013-2014	0	0	0	4	0	0	1	5	-12	-7
2014-2015	0	0	0	10	0	0	0	10	-10	0
Average	0	0	0	6	0	0	0	7	-9	-3

